run on 11/30/2017







run on 11/30/2017

_	_
-((
	-/-
	100

Middle & High School Student Inventory

1 survey(s) 112 response(s)

Report Filters

School: Ethnicity: N/A N/A

Tag: N/A

Gender: N/A

Term: N/A

Race: Grade: N/A N/A



run on 11/30/2017



Middle & High School Student Inventory

1 survey(s) 112 response(s)



AdvancED Certified Content

Report Summary

Overall Score: 3.03

Network Average: 0.0



By Survey Section

Section 1: 2.54 Network Average: 0.0


Section 2: 2.83 Network Average: 0.0


Section 3: 3.11 Network Average: 0.0

Section 4: 3.63 Network Average: 0.0

Section Score | Network Average











run on 11/30/2017



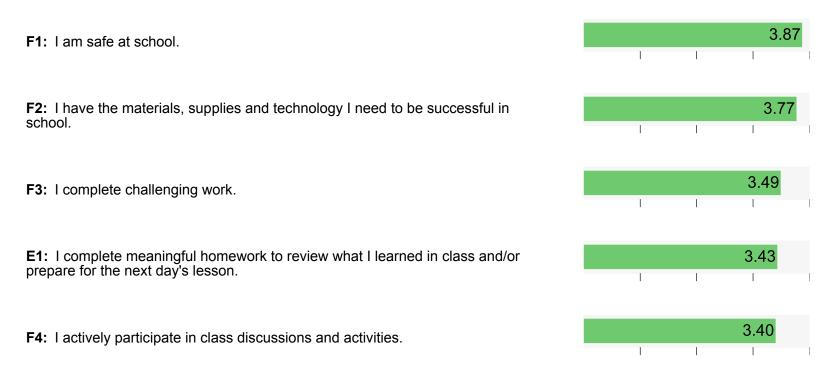
Middle & High School Student Inventory

1 survey(s) 112 response(s)



AdvancED Certified Content

Highest Scoring Items





run on 11/30/2017



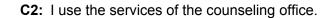
Middle & High School Student Inventory

1 survey(s) 112 response(s)

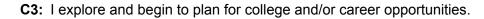


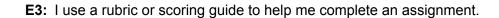
AdvancED Certified Content

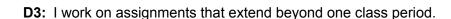
Lowest Scoring Items






















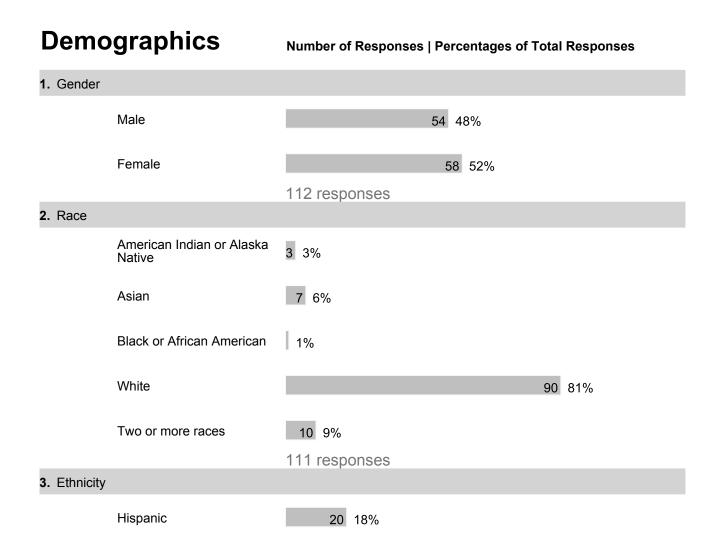


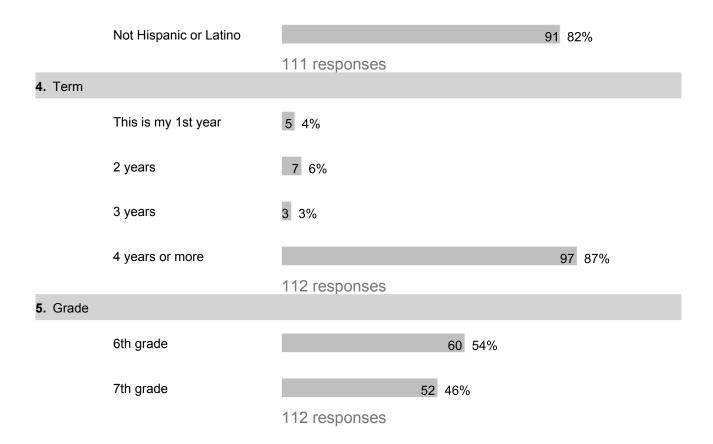
Middle & High School Student Inventory

1 survey(s) 112 response(s)



AdvancED Certified Content









Middle & High School Student Inventory

1 survey(s) 112 response(s)



AdvancED Certified Content

C. Section 1

Section score: 2.54 Network average: 0.0

Six or more	Three to five	One or two	Never
times a year	times a year	times a year	

1. I set academic goals for myself and/or with the support of teacher	ers/
parents.	

- 2. I use the services of the counseling office.
- 3. I explore and begin to plan for college and/or career opportunities.
- 4. I investigate and choose a topic for my projects.

Number of Responses							
Perc	Percentage of Total Responses						
25 50 34 2							
23% 111 responses	45%	31%	2%				
4	3	30	74				
4% 111 responses	3%	27%	67%				
12	25	49	25				
11% 111 responses	23%	44%	23%				
35	39	35	2				
32% 111 responses	35%	32%	2%				

5. I participate in, before or after, school activities such as sports, clubs, tutoring, etc.

62	17	25	7
56%	15%	23%	6%
111 responses			

D. Section 2

Section score: 2.83 Network average: 0.0

- 1. I work on real-life problems.
- 2. I give class presentations or share my work with classmates.
- **3.** I work on assignments that extend beyond one class period.

In all of my	In at least half In at least one Ir	n none of my
classes	of my classes of my classes	classes

4

3

2

1

Number of Responses Percentage of Total Responses					
24% 111 responses	37%	32%	7%		
31	54	20	6		
28% 111 responses	49%	18%	5%		
29	30	44	8		
26% 111 responses	27%	40%	7%		

E. Section 3

Section score: 3.11 Network average: 0.0

In all of my In at least half In at least one In none of my classes of my classes classes

4

3

2

1

	Number of Responses			
	Per	centage of To	of Total Responses	
I complete meaningful homework to review what I learned in class an	_{d/} 65	30	12	3
or prepare for the next day's lesson.	59%	27%	11%	3%
	110 responses			
	57	37	13	3
2. I complete assignments that meet my personal learning needs.	52%	34%	12%	3%
	110 responses			
3. I use a rubric or scoring guide to help me complete an assignment.	26	35	26	23
	24%	32%	24%	21%
	110 responses			
	44	54	11	1
4. I work with other students in pairs or small groups.	40%	49%	10%	1%
	110 responses			
5. I use digital tools to complete assignments, such as conducting	21	48	34	7
research, finding information, communicating and/or creating something new.	19%	44%	31%	6%
	110 responses			
6. I receive specific feedback about my work from my teacher and/or	41	43	20	6
classmates that help me better understand what I'm learning.	37%	39%	18%	5%
	110 responses			
7. I am provided opportunities to correct and/or improve my work.	54	32	23	1

	49% 110 responses	29%	21%	1%
8. I receive acknowledgement and/or praise for my strengths or	48	36	18	8
8. I receive acknowledgement and/or praise for my strengths or accomplishments.	44% 110 responses	33%	16%	7%

F. Section 4

Section score: 3.63 Network average: 0.0

In all of my In at least half in at least one in none of my classes of my classes classes

4

3

2

1

	Number of Responses			
	Percentage of Total Responses			;
	102	5	0	3
1. I am safe at school.	93% 110 responses	5%	0%	3%
2. I have the materials, supplies and technology I need to be successful in school.	87	21	2	0
	79% 110 responses	19%	2%	0%
	63	38	9	0
3. I complete challenging work.	57% 110 responses	35%	8%	0%
4. I actively participate in class discussions and activities.	55	44	11	0
	50% 110 responses	40%	10%	0%